

## MULTIMAX 10-11 Electric (boilerless) left hinged door on support stand (stand optional item)





Cold water inlet: two (2) 3/4 inch garden hose

connection

Drain: 2 inch / 50 mm

IT IS THE SOLE RESPONSIBILITY OF THE OWNER/ OPERATOR/PURCHASER OF THIS EQUIPMENT TO VERIFY THAT THE INCOMING WATER SUPPLY MEETS AND COMPLIES WITH THE WATER QUALITY SPECIFIED. NON-COMPLIANCE WITH THESE MINIMUM STANDARDS WILL POTENTIALLY DAMAGE THIS EQUIPMENT AND/OR COMPONENTS AND VOID THE ORIGINAL EQUIPMENT MANUFACTURER'S WARRANTY.

#### Soft water quality:

- total hardness ≤ 3° dH / 3 grains/gal

- pH value 7.0 - 8,5 - conductivity max. 90  $\mu S/cm^3$ - CI: max. 240 mg/gal - SO<sub>4</sub>: max. 400 mg/gal - SiO<sub>4</sub>: max. 40 mg/gal - Fe: max. 0,2 mg/gal - Mn: max. 0,2 gal/l - Cu: max. 0,2 mg/gal max. 0,40 mg/gal - Cl<sub>2</sub>:

Water pressure: 60 PSI (min. 35 - max. 87 PSI)

Water flow rate:

- Soft water 5,01 gal/h (at 60 PSI) - Hard water 14,50 gal/h (at 60 PSI)

- Feet, adjustable +/- 0,4 inch (10 mm) 2.
- 3. Cleaner connection
- Rinsing agent connection 4
- 5. Soft water connection Hard water connection
- 6. 7.
- Potential equalization
- 8. Electrical cable connection
- 9 Air filter
- 10. Energy optimization connection (for electrical devices only)
- 11. Potential-free contact (optional) (for electrical devices only)
- 12. Gas line connection (for gas devices only)

Dimension:

36 3/8 inch / 925 mm Width: 31 3/4 inch / 805 mm Depth: Height: 66 1/2 inch / 1690 mm 408 lbs / 185 kg Weight: Number of sheet pans: 10 x full size 18" x 26" Number of Hotel pans: 10 x full Steam Pan 12" x 20" x 2" Distance between rails: 2 5/8 inch / 67 mm

Electrical: (Version 1):

Voltage: 208 / 240 VAC

Phases: 3 phase

Factory recommended

52 amp / 59 amp Amperage:

Maximum fuse rating: 70 amp 18 kW / 24 kW Connected load:

Electrical: (Version 2):

Voltage: 480 VAC Phases: 3 phase

Factory recommended

Amperage: 22 amp Maximum fuse rating: 30 amp Connected load: 18 kW

Hz: 50 or 60

#### **ELECTRIC UNITS:**

NO PLUG, ONLY CABLE PROVIDED (max. length 6 feet) UNLESS SPECIFIED (DEDICATED CIRCUIT REQUIRED) DO NOT CONNECT TO A G.F.I. OUTLET.

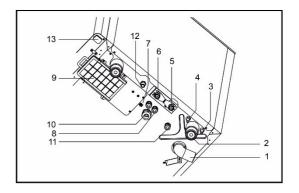
Certification: ETL, ETL Sanitation

Protection (water tight): IPX 5

Heat emission:

5800 Btu/Hr - latent 4060 Btu/Hr - sensitive

Noise level: < 70 dB (A)



## Standard features

8 modes of operation from 86°F to 572°F with an adjustable humidity between 0% to 100%



## MULTIMAX 10-11 Electric (boilerless) left hinged door on support stand (stand optional item)

- Interactive technology 5" touch display screen, language-neutral operating interface, twist knob with push function
- Fresh steam system original Eloma steam generation in the cooking chamber itself
- Clima-Aktiv manual setting and control of the cooking chamber climate accurate to the degree and percent, temperature (°C/°F), air humidity, time, core temperature, humidity quantity, pause times
- **Program list** store 99 programs with up to 9 cooking steps each. Assign names to each program with ProConnect software
- USB Interface for data transfer (programs, protocols, images, sounds)
- Preconfigured start time for automatic start at a freely selected time, up to 24h
- LT cooking for slow cooking from 86 °F to 250 °F
- Delta-T cooking cooking processes regulated in accordance with the core temperature
- Regeneration storable special programs for regeneration of banquets, plates and hotel pans
- Steptronic\* automatic program sequences using variable combination of cooking steps
- Core temperature control for multi-point probe for precise measurement of the core temperature from 32 °F to 210 °F, control of cooking procedures and error correction in case of false core temperature probe readings.
- HACCP log book automatic internal recording and display of HACCP/LMHV data
- e/2 energy saving function for reduction of heating power
- SPS\* Steam Protection System for prevention of burns using active steam extraction at the end of the cooking process
- Multi-Eco-System Heat reclamation using heat exchangers for proven electricity and water savings
- autoclean\*-fully automatic cleaning program in 4 cleaning steps
- Fan speed in 5 increments or preconfigured fan timer function or pulsing by fixed speed, fan auto reverse for even browning
- · Manual steam injection integrated humidification, available for use at all times during operation
- Active Temp automatic preheating or cooling of the cooking chamber to set temperature, cooling down with utilisation of residual heat
- Cleaning Alert adjustable from 5-100 hours
- Maintenance Alert adjustable from 1-12 months
- Safety door lock 2-step door lock, to reduce the risk of burning due to steaming during opening the door
- · Integrated- self-retracting hand shower with adjustable spray functions and automatic shut off
- · Sensor- controlled steam cooling for reducing the steam emission out of the exhaust air pipe

#### **Options**

- LAN interface
- External core temperature probe for external connection
- Connection for energy improvement
- Right hinged door with control panel to left side
- Heat shield

### System accessories

- Multi-Eco condensation hood
- ProConnect programming software
- Ocean version
- Vario insert rack for Hotel pans only
- · Mobile tray racks, insert rack
- SmokeFit smoker unit (WORKS ONLY FOR UNITS WITHOUT CONDENSATION HOOD)

#### Construction:

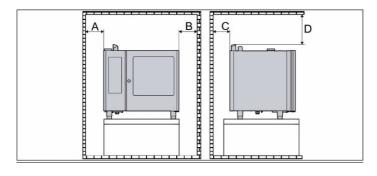
- Constructed to withstand temperature range from 86° to 572°F and humidification from 0% to 100%.
- Hygienic cooking chamber with coved corners, seamless welding. Interior and exterior housing of chrome nickel steel CrNi 18 10, BS 304 S15, AISI 304.
- Tempered door glass (with hinged double panes for easy cleaning) with lock-in-place positions, ventilated door, removable door gaskets & integrated drip tray.
- Quick release safety door lock for single-handed operation.
- Automatic fan break when door opens by contact-free magnetic front size switch.
- Integrated, external hand shower, with automatic return and shut off for use with door opened or closed.
- Bright interior lighting with halogen lamps integrated in the door, for easy exchange.
- Exhaust and/or seal integrated in drain fixed connection in accordance with national and international regulations. Sensor controlled, two-stage cool down water condensation (max. discharge temperature 176 °F).
- Split water connections for hard and soft water.
- Hinged control panel easy service access from the front.
- Rack can be easily removed without tools and has a pan slide stop.

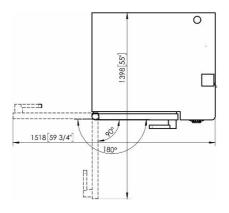


# MULTIMAX 10-11 Electric (boilerless) left hinged door on support stand (stand optional item)

- Manufactured according to quality management system EN ISO 9001.
- IPX 5 Water-tight rating.

### Minimum clearance for operation and maintenance work





Dimension	Clearance [inch (mm)]	Table-top devices
Α	Side with operating panel to the wall	
	Minimum clearance	> 2 (50)
	Recommended free space for maintenance / repair	=
В	Side without operating panel to the wall	
	Minimum clearance	> 2 (50)
С	Rear of the combi steamer to the wall	
	Minimum clearance	> 2 (50)
D	Top edge of the exhaust air pipe to the ceiling	
	Exhaust hood provided by the operating company	> 2 (50)
	Without exhaust hood provided by the operating	> 39 3/8 (1000)
	company	
Min.	To Broiler, flat top, open flames, fryers without heatshield > 10 inch	
distance	with heat shield > 5 inch	

## Weight und Shipping dimensions:

Weight	
Max. load per shelf:	33 lbs / 15 kg
Max. load size:	110 lbs / 50 kg
Net load:	408 lbs / 185 kg
Shipping weight:	495 lbs / 225 kg

Shipping	Width	Depth	Height
dimension	41 2/3 inch/	42 1/8 inch/	52 1/3 inch/
diffierision	1060 mm	1070 mm	1330 mm
Freight	class 150		
class			
Cubing	one unit per pallet		
packing			









## MULTIMAX 10-11 Electric (boilerless) left hinged door on support stand (stand optional item)

